8 DIGIT DISPLAY SOLID STATE DESIGN

LITRONIX, INC. P.O. Box 6000 Cupertino, CA. 95014



WHY BUY A LITRONIX CALCULATOR?

You can count on them!

In fact, Litronix calculators are the only ones in the world that you can REALLY count onunconditionally, for one whole year. We guarantee them longer because we make them better—it's as simple as that.

Extra value is the key.

Litronix calculators deliver more value to users. Sure, there are more costly and complex calculators at much higher prices, for the few really sophisticated users. And there are less expensive calculators that do a whole lot less for just a little saving. Litronix calculators are designed and built to do much more for your money than anyone else's, while being easy to use. How come? We make EVERYTHING in our calculators, so we can build more into them at lower cost—and that means more value for you.

YOU'LL BE GLAD YOU CHOSE LITRONIX! 1

Curt Busse's marble shipment from Italy was huge—and in cubic meters. His 2200 told him EXACTLY how big, in cubic yards (as shown on page 34 inside).

Jack Wilson calculated discount percentages and inventory values with his 2200—in seconds. In retailing, time is money!

Sam Jones, meteorologist, is an international weather expert with his 2200. It gave him English-to-metric conversions instantly (see page 31).

Bob Kellman, engineer and foreign car buff, sayed time and money by working out metric wrench and oil capacities in English , with his 2200 (example on page 26).

Mary Garcia, student and wage earner, balanced her budget with her 2200, got metric conversion for her studies as a bonus (look for it on page 22).

Guiseppi Tortolino, California wine grower, shipped wine to Italy profitably. His 2200 gave him vital business data for the import-export forms (page 28 gives details).

Nancy Evan's, trucking company clerk, used her 2200 for a whole range of work calculations, saved arduous pencil work, and earned a nice raise.

Dale Vail's wholesale paint company made a big hit with a new line of French paintthanks to her 2200, that gave her needed facts for the can labels (note page 34).


TABLE OF CONTENTS	2
Metric Conversion Template	
Features	5
Operating Instructions	9
Keys	9
Memory Keys	12
Table of Conversions	35
Displays	
Operating Examples	
Calculation Examples	21
Battery Hints	- 8
Battery Life	8
AC Adapter Operation	.8
Litronix Warranty	
Warranty Registration	37

PROGRAMMED PERFORMANCE BONUS

Metric conversion

What's the big 'plus' in your Litronix 2200 Memory Plus? It's pre-programmed for up-to-the-minute performance, with metric conversion, to meet the needs of users affected by the coming world changeover to metric measurements.

Metric conversion is easy, as detailed in the instruction book. You can leave the overlay in place, attach it permanently by removing the backing to reveal the adhesive, or store it in the calculator pouch.



Full Accumulating Memory Accumulates and recalls subtotals of prior calculations. Any displayed number may be added to or subtracted from data saved in memory. Data in display may be exchanged with data saved in memory at anytime during calculation.

Built-in Conversion Factors 16 preprogrammed English-Metric conversion factors are built-in and may be activated with the press of a key. A drop-in template is included with your 2200 for use with these conversions. It may be stored in the calculator pouch when conversion calculations are not needed.

Percent Key Provides for percentage, add-on, discount, markup and yield calculations.

Automatic Constant Performs repetitive addition, subtraction, multiplication and division operations without need to re-enter constant or function.

Algebraic Logic Allows entry sequence to be in same order as problem develops.

Full Floating Decimal Calculator automatically positions decimal point to maintain full 8 digit accuracy.

Overflow Save In case of overflow in display, a single press of \$\frac{\text{\$\gamma_{ON}}}{\text{\$\gamma_{ON}}}\$ clears the overflow condition and allows calculator to continue using the overflowed results divided by \$10^8\$.

Error Message When improper sequence entry is made into calculator, word "Error" will flash in display until **Too is pressed once.

- Battery Saving Display Flasher After approximately 30 seconds of non use, the display will flash on and off to conserve battery power. The display will reset to normal operation when the next key is pressed.
- Automatic Power Off If power is not turned off for approximately 8 minutes of non use, the calculator will automatically be turned off.
- Throw Away Batteries This calculator uses 3 AA penlight batteries for up to 8 hours of continuous operation. Up to 16 hours of continuous operation can be expected when Alkaline Batteries are used.
- Free A.C. Adapter This unit is available for use as an option. The internal batteries are automatically disconnected to conserve battery life when the A.C. Adapter is in use.
- **Model 2200R** This optional model comes with an internal battery pack that provides up to 6 hours of continuous use. The batteries can be recharged in 12-14 hours with the enclosed A.C. Adapter/Charger.
- **UNCONDITIONAL ONE YEAR GUARANTEE** A full one year unconditional guarantee on parts and labor from date of purchase.

DISPLAY

- Error Signal When an improper sequence of functions is entered into the calculator, word " Error" will flash in the display. A single press of ToN restores display.
- Memory Indicator A memory indicator light appears at the left side of the display window when non-zero data is saved in memory.
- Minus Sign Appears immediately to left of the displayed number to indicate a negative number.
- Decimal Point Calculator automatically positions decimal point to maintain full eight digit accuracy.
- Battery Saving Display Flasher After approximately 30 seconds of non-use, display will begin flashing on and off and continue to do this until approximately 8 minutes of nonuse have passed at which time it will automatically turn itself completely off.

BATTERY LIFE—This calculator is designed to operate on 3 AA penlight batteries, which will provide up to 8 hours of continuous use. For the best cost/power ratio for your unit, use leak-proof Alkaline Batteries, which will improve operating life up to 16 hours of continuous use. When the display becomes erratic, dim or refuses to turn on, the batteries should be replaced.

A.C. ADAPTER OPERATION—The A.C. Adapter/Battery Eliminator (Model #102 for 110 volt operation and Model #104 for 230 volt operation) that will allow this unit to be used with normal A.C. Power. When the adapter is used, the internal batteries are automatically disconnected to conserve battery life.

OPTIONAL MODEL 2200R (RECHARGE-ABLE)—This model comes with an internal battery pack that provides up to 6 hours of normal use. The batteries can be recharged in 12-14 hours with the enclosed A.C. Adapter/Charger (Model #102/103 for 110 volt operation, Model #104/105 for 230 volt operation.)

The battery pack should be recharged when the calculator display becomes erratic, dim or calculator refuses to turn on. To obtain a maximum charge in a 12-14 hour time period, the calculator should be turned off during the charging, however, the calculator can be operated while the charger is connected. It is further recommended that if the machine has not been used for four or more weeks, it be recharged before using on battery power.

The following is a summary of functions performed by individual keys. Refer to these functions once you have learned how to use the calculator. See examples which follow in order to learn how to use the calculator.

KEYS



Initial power on clears calculator, including memory. If last entry was a number, one press clears last entry. If the display indicates an overflow, one press clears the overflow conditions. Two presses will clear the calculator, but not data saved in memory.

- Turns calculator off. Once off, all data is erased from calculator, including that which was saved in memory.
- 1-9 Number entry keys.
- Enters decimal point.
- Used in conjunction with x, the % key is used to find the percentage of a given number. Used in conjunction with +, the % of a base number is added to that base in the display. Used with -, the % of a base number is discounted from that base in the display.

When used in conjunction with \div , the % function can be used for yield calculations.

Used to terminate a halculation.

- When this key is pressed, the calculator finishes any uncompleted operation and saves the display value. When the next operation key (+, -, ×, ÷, =) is pressed, the calculator adds the number currently in the display to the value which was saved.
- When this key is pressed, the calculator finishes any uncompleted operation and saves the display value. When the next operation key (+, -, ×, ÷, =) is pressed, the calculator subtracts the number currently in the display from the value which was saved.
- When this key is pressed, the calculator finishes any uncompleted operation and saves the display value. When the next operation key (+, -, ×, ÷, =) is pressed, the calculator multiplies the number currently in the display by the value which was saved.
- When this key is pressed, the calculator finishes any uncompleted operation and saves the display value. When the next operation key (+,-, ×, ÷, =) is pressed, the calculator divides the number currently in the display into the value which was saved.
- Directs the calculator to convert the display from its English value to its metric value when the appropriate conversion key is pressed subsequently. Note that when the conversion template is in place on the calculator keyboard, the display

is converted from the appropriate unit of measurement to the upper left of the key to the unit of measurement to the upper right of the key. In addition, this key completes any unfinished operation.

Directs the calculator to convert the display from its Metric value to its English value when the appropriate conversion key is pressed subsequently. Note that when the conversion template is in place on the calculator keyboard, the display is converted from the appropriate unit of measurement to the upper right of the key to the unit of measurement to the upper left of the key. In addition, this key completes any unfinished operation.

key will increase the order of the conversion to the number on the right of the display. For example, three presses of will indicate cubic conversion. If 2 is in the display, the in — cm key becomes the in² — cm² key. The above description also holds for the key.

Example: 2 is entered in the display.

is pressed, the 8 key now becomes the inch-millimeter (in — mm) key. Pressing the 8 key results in a display of 50.8, the number of millimeters equal to 2 inches.

ΕX	Exchanges	data	in	display	with	data
	saved in me	mory.				

- One press of key recalls data saved in memory to the display. Two presses of key clears data saved in memory.
- M- Subtracts the display from data saved in memory. Repetitive subtractions of the display from data saved in memory can be done with this key.
- M+ Adds the display to data saved in memory. Repetitive addition of the display to data saved in memory can be done with this key.

OPERATING	EXAMPLES

Display

1. Entering Numbers

Enter 25

12

Litter 20		
Clear display	c/ON	ů,
Press 2	2	
Press 5	5	114

Key Depressed

2. Entering Numbers with Decimal Points

Enter 3.141

E11101 0.272		
Clear display	C/ON.	ji.
Press 3	3	į
Press .		: - 2
Press 1	1	
Press 4	4	
Press 1	1	1.11

3. Entering Decimal Numbers Smaller than 1

Enter .651

Clear display	c/ _{CN} ,	:: <u>.</u>
Press .		::,
Press 6	6	
Press 5	5	17
Press 1	1	

4. To Enter a Negative Number

Enter −1.2	Key Depressed	Display
Clear display	C/ON	- p
Press 1	1	
Press .		
Press 2	2	1.2
Press		e ()
Press	%	:::

5. Clearing Entries

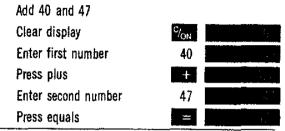
Enter 11.2	11.2
Press multiply	×
Enter 4	4
Press C/ON	C/ _{ON}
Enter 17.5	17.5
Press %on	CION
Enter 5	5
Press equals	

6. 'Overflow'

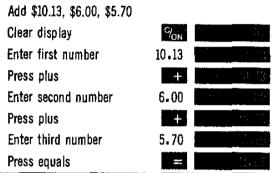
Enter 888888.8	888888.8	60041504
Press multiply	×	
Enter 999.9	999.9	
Press equals		P123-30 (CP)

The 'box' around the decimal point and the flashing display indicate the 'overflow' condition. The machine will not allow further entry until Son is pressed once. Correct answer is then 8.8879991 x 10°.

7. Addition of Whole Numbers



8. Addition of Numbers (Dollars) with Decimals (Cents).



9. Subtracting Whole Numbers

Subtract 16 from 17

Enter number to be subtracted from 17

Press minus 17

Enter number to subtract 16

Press equals 17

10. Subtracting Numbers with Decimal

Subtract 4.2 and 6 from 3

Enter number to be subtracted from Press minus Enter first number to subtract Press minus Enter second number to subtract 6 Press equals

11. Automatic Constant

Every time you press the equal key, the calculator remembers the last number and function entered. For example; if the last = operation added 4, then pressing = again will once again add 4. The number to be added to may be the display or a newly entered number.

Add 10, 4, and 4 then;

Add 125 and 4

ridd 120 dild ,		
Clear display	CION	j.
Enter 10	10	į.
Press plus		
Enter 4 (constant)	4	
Press equals		
Press equals		
Enter 125	125	
Press equals		
		

Key Depressed

Display

12. Chaining Addition and Subtraction

Add 3, 5.2, 5.2, -41.1, 6 and 6

Clear display	C _{ON}	1/2
Enter 3	3	
Press plus	+	ŧ.
Enter 5.2	5.2	1.7
Press equals		11.11
Press equals		
Press minus		13.4
Enter 41.1	41.1	,
Press plus		
Press 6	6	
Press equals		20.7
Press equals		10.7

13. Multiplication of Whole Numbers

Multiply 21 by 15

Enter first number	21
Press multiply	×
Enter second number	15
Press equals	=

14. Multiplication of Numbers with Decimal

Multiply 10.2 gallons by 57.9¢

Enter first number 10.2 Press multiply Enter second number m.....

9 to 77 87

Proce M. /lh knl

1. Joyce Black has a problem. She can buy 7 oz. of Brand X detergent for 59¢ or she can buy the economy size which is 16 oz. for \$1.89. Which is the better value? To answer this question we compute the price per ounce. The smaller price per ounce is the better value.

7 oz. for 59¢

	Keys Depressed	Display
Clear display	Clon	:
Enter price	. 59	
	÷	4
Enter quantity	7	
	=	47471 A
16 oz. for \$1.89		
, , , , , , , , , , , , , , , , , , ,	Keys Depressed	Display
Clear display	Keys Depressed	Display
·	· · · —	Display
Clear display	c/on	Display
Clear display	⁶ / _{ON} 1.89	Display
Clear display Enter price	°/ _{ON} 1.89 ÷	Display Lagger Lagge

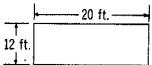
At a little over 8¢ per ounce, the 7 oz. size is more economical than the 11¢ per ounce (16 oz.) container.

2. Mary Garcia wants to balance her budget. She will take her income and subtract her fixed expenses to arrive at the amount of money she is free to spend. Mary is paid \$195 per week. She pays \$140 a month for rent, \$45 a week for food, \$125 a month on her car, \$10 a week for gas and oil, \$40 monthly for her insurance bills, and \$15 monthly for her utility bills. To calculate,

ou loant to		
Key Dep	Display	
Clear display	C/ _{ON}	1.5
Enter weekly income	195	
	×	14.E
Enter number of weeks		
in∍month	4.3	144
	=	Section 8
Store this value in memory	M+	
Enter rent payments	140	
Subtract from memory	M-	
Enter weekly food bill	45	4.4
Monthly (automatic		
constant)	==	198.5
Subtract from memory	M-	
Enter monthly car payment	125	17.
Subtract from memory	M-	W 1,54

Enter weekly gas and oil bill	10	Ţ.
Monthly (automatic		
constant)	==	
Subtract from memory	M-	- 1
Enter monthly insurance	40	
Subtract from memory	M-	÷ 4,
Enter monthly utility bill	15	 1.
Subtract from memory	M-	
Mary now depresses RM to recal she has \$282 discretionary incon		ees that

3. Ed Gibbons wants to paint his daughter's bedroom. To find out how much paint is necessary, he must calculate how much wall and ceiling space is to be painted. The following diagram gives the dimensions of his daughter's room.



The room is 10 ft. high and has 2 windows. The windows are 3 ft. x 5 ft. To calculate the paintable space he must do the following arithmetic.

Ceiling + Walls - Window = Paintable Area Ceiling = 20×12 ft. Walls = $(10 \times 12 \times 2)$ ft. + $(10 \times 20 \times 2)$ ft. Windows = $(3 \times 5 \times 2)$ ft.

Ed does the following steps

Key	Depressed	Display
Clear display	9 _{on}	- // / / / / / / / / / / / / / / / / /
Enter length of ceiling		
	×	197
Enter width of ceiling	12	17
	=	
Add this value to men	iory M+	·
Enter height of wall	10	
	X	
Enter length of wall	12	
	×	v. 1767

Enter number of walls with same dimensions	_2	
		, its
Add this number to memory	M+	1,474
Enter height of walls	10	
	×	
Enter length of wall	20	14
	×	1 2 2 2 2 3 3 4 4 5 5 5 5 5 5 5 5 5 5 5 5 5 5 5 5
Enter number of walls		
with same dimensions	2	M
		S. Freds
Add this number to memory	M+	A 193
Enter height of windows	5	
	×	
Enter width of windows	3	V (
	×	
Enter number of windows	2	
	5525	v 5
Subtract this number		
from memory	M—	Sec. 1999
	RM	n May
Gibbons needs enough paint to	cover 8	50 square feet.

<u>Ed</u>

4. Bob Kellman's foreign car needs work, and while he has most of the necessary items he finds he has two problems. He wants to tighten his wheel nut, but the sockets in his socket set will not fit. His 7/8 in. socket is too small, and he can not get a good grip with his 15/16 in. socket. In addition, he is changing the oil, and his shop manual calls for 2.2 liters of oil. Bob uses his Litronix calculator to find out precisely what he needs.

To find the size of the socket he needs in millimeters, he turns 7/8 into millimeters. Then he turns 15/16 into millimeters and discovers what value he needs. First, he must calculate the decimal value of 7/8.

Key	Depressed Displ	ay
Clear display	C _j ON	
Enter 7	7	
	÷	
Enter 8	. 8	
He then finds the number of	millimeters	
Press right arrow	→	
Press 8 (in-mm)	8	

He now calculates the decimal value of 15/16 and then converts it to millimeters.

Clear display	C
Enter 15	15
	÷
Enter 16	16
Press right arrow	→
Press 8 (in-mm)	8

To calculate how many quarts of oil he needs, Bob does the following simple sequence.

Clear display	c/on	
Enter number of liters	2.2	
Press left arrow	-	
Press 0 (qtI)	0	1.1.47165

Bob needs a 23 millimeter socket and 2.32 quarts of oil.

5. Giuseppi Tortolino, a northern California wine grower, wishes to ship quantities of his wine to Italy, where he feels he will be able to get a better price. He will ship 10,000 gallons of Chablis, 15,000 gallons of Vin Rose, 10,000 gallons of Burgundy, 18,000 gallons of Chianti, 5,000 gallons of Dry Sherry, and 5,000 gallons of Champagne. His shipper will bill him by the gallon, the importer will pay by the liter and expects delivery in liters, and the Italian government taxes by the liter. Giuseppi has the following table to complete.

	Gallons	Shipping Cost at 2¢/Gallon	Liters	Tax at 8¢/Liter	Cost Per Gallon	Bill Importer
Chablis	10,000				\$1.50	
Vin Rose	15,000				\$1.25	
Burgundy	10,000				\$1.25	
Chianti	18,000				\$1.75	
Sherry	5,000				\$1.50	
Champagne	5,000				\$2.50	

To fill in the row for Chablis, Giuseppi performs the following simple steps on his Litronix calculator.

Key Dep	Key Depressed		
Clear display	c/ _{ON}		
Clear memory	RM		
	RM		
Enter number of gallons	10000		3.3
Add this value to memory	M+		1.7%
	Х		2000
Enter shipping cost			
per gallon	.02		+ (4)
	=		

Giuseppi will pay \$200 in shipping charges for his Chablis. Giuseppi returns the number of gallons to the display and

Key Depressed	Display
Exchange shipping and gallons EX	25度等。
Press right arrow	
Press 3 (convert gallons to liters)	w 3389.010

The display now shows the number of liters Giuseppi will ship. He multiplies this number by the tax rate to find his duty charge.

Press multiply	×	3.75	tan kalaba
Enter tax rate	.08		11.5
			10.55
Add this value to memory	M+		8, 1, 2, 34

Memory now contains Giuseppi's shipping and duty charges, the display shows his duty charges.

Giuseppi wants, to bill the importer according to this formula:

Bill = Basic cost + 25% Markup + Duty and Shipping

Giuseppi re-enters the number of gallons, then calculates the final bill.

Enter gallons	10000	4/41
	X	机原料
Enter cost per gallon	1.50	[, ::
•		
Enter markup rate	25	- ;
Press per cent	%	177,33
Add to memory	M+	RA,
Recall memory	RM	

Giuseppi will bill the importer \$21978.33 for his Chablis. He completes the table using the indicated method with the following results.

GIUSEPPI'S TABLE

		Shipping				
		Cost at		Tax at	Cost Per	Bill
	Gallons	2⊄/Gaflon	Liters	8¢/Liter	Gallon	Importer
Chablis	10,000	200.	37854.12	3028.33	\$1.50	21978.33
Vin Rose	15,000	300.	56781.18	4542.49	1.25	28279.99
Burgandy	10,000	200.	37854.12	3028.33	1.25	18853.33
Chianti	18,000	360.	68137.42	5450,99	3.75	45185.99
Sherry	5.000	100.	18927.06	1514.16	1.50	10989.16
Champagne	5,000	100.	18927.06	1514.16	2.50	17239.16

6. Sam Jones, meterologist for the Southern Arizona Coast Guard, wants to be able to read his information to passing vessels. These vessels may be on the metric system. His report consists of six measurements: wind direction and velocity, temperature, rainfall today, rainfall this season, barometric pressure, and visibility. He organizes this information into a table.

	English	Metric
Wind velocity	10-15 knots from NW	
Temperature	82°F	
Rain day	0.0 in.	
Rain season	4.1 in.	
Barometric	,, ,, ,, ,, ,, ,, ,, ,, ,, ,, ,, ,, ,,	
pressure	29.63 in mercury	
Visibility	5 miles	

To fill in the rest of his table, Sam uses his Litronix calculator in the following manner.

Key De	Key Depressed		
Wind velocity nautical mile (knots) to meters/secon			
Clear display	C/ON		Ú.
Enter knots	10)
Press left arrow	←		
Press 5 (mi-naut)	5		A., 199

Note that (mi-naut) can also be used to convert miles per hour to nautical miles per hour.

Press left arrow	←
Press EX (fps-mph)	EX

Now we have feet per second. To complete the conversion feet per second must be changed to meters per second. The (ft-m) key, usually used for distance can also convert fps to mps, a velocity.

Press right arrow
Press 9 (ft -m)
9

10 knots is, therefore equivalent to 5.1 meters per second. The same way Sam converts 15 knots to 7.7 mps. This yields a wind reading of $5.1\,-\,7.7$ mps NW.

Temperature (°F - °C)

Clear display

Enter temperature

Press right arrow

Press .

Temperature is 28°C

Rain day (inches — centimeters)
0 inches is equal to 0 centimeters

Rain season

Clear dislay

Enter inches

Press right arrow

Press 7 (in — cm)

7

Barometric pressure (inches of mercury-millimeters of mercury)

Key	Depressed	Display
Clear display	C/ON	
Enter pressure today	29.63	
Press right arrow	\rightarrow	
Press 8 (in-mm)	8	7.1.19.1
Visibility (miles—kilometers)	
Clear display	c/ ^{ON}	
Enter number of miles (nautical)	5	A.
Press left arrow	←	
Press 5 (mi-naut)	5	
Press right arrow		
Press 6 (mi-km)	6	

The visibility is 9.26 kilometers

	SAM'S CHART	
174	English	Metric
Wind Velocity	10-15 mph NW	5.1-7.7 mps NW
Temperature	82°F	28°C
Rain day	0.0 in.	0.0 cm.
Rain season	4.1 in.	10.41 cm.
Barometric pressure	29.63 in.	752.6 mm.
Visibility	5 mi.	9.26 km.

7. Dale T. Vail, marketing director for Snyder Imports, is going to sell a new line of French paints. She wishes to be able to tell her clients how much paint a one gallon can will cover. Unhappily, the paint can indicates it will cover 100 sq. meters. To convert it to square feet, Dale uses her Litronix calculator in the following manner.

Key Depi	ressed	Display
Clear display	Clon	į.
Enter number of sq. meters	100	130
Press left arrow		the second second
Press left arrow		2
Press 9 (ft - m)	9	1076, 301
a can of the French paint will a	War 1676	A ca foot of

One can of the French paint will cover 1076.4 sq. feet of surface.

 Curt Busse, a shipping agent for Trans-Oceanic Cargo, wants to know how many cubic yards in a shipment of marble from Italy. His contact in Rome has given him the size in cubic meters (461 cu. m.), Curt must do the conversion. With his Litronix calulator, he does these simple steps.

Clear display	C/ _{ON}
Enter size in cubic meters	461
Press left arrow	to the second
Press left arrow	← ⁴
Press left arrow	(
Press 4 (ydm)	4 4 3 5 5 5 5 5 5 5 5 5 5 5 5 5 5 5 5 5

Curt's block of marble is a monstrous 602.96 cubic yards.

Key		Left Symbol	Constant		Right Symbol
0123456789EXM—+	qt oz in gal yd mi in ft fps oz b deg of	Quarts Quinces Cubic inches Gallons Yards Miles Miles Inches Inches Feet feet per second Quinces Pounds Degrees Farenheit	0.946353 29.57364 0.01638706 3.7854118 0.9144 0.8689762 1.609344 2.54 0.3048 0.68181818 28.34952 0.45359237 0.45359237 0.01745329 C= 5/9 F -32	L cc L m naut Km mm mph g kg rad	Liters Cubic Centimeters Liters Liters Meters Nautical Miles Kilometers Centimeters Milliers Miles per hour Grams Kilograms Radians Centigrade
RM M	oz Ib deg	Ounces Pounds Degrees	28.34952 0.45359237 0.01745329	g kg rad	Grams Kilograms Radians

For conversions with the left arrow (---) the number to be converted is divided by the constant.

For conversion with the right arrow (---) the number to be converted is multiplied by the constant.

and UNCONDITIONAL GUARANTY FULL ONE YEAR WARRANTY

function properly for one year from the date of such retail purchase. Should your Litronix GUARANTY ARE EXCLUDED. No action for breach of warranty or unconditional guaranty may be commenced more than one year after calculator cease functioning properly at any tronix, without charge, will promptly repair CONSEQUENTIAL DAMAGES FOR BREACH culator in accordance with Federal minimum standards for Full Warranty for one year from time within such one year period because of OF WARRANTY OR UNCONDITIONAL the date of retail purchase by the original owner. In addition, Litronix unconditionally the calculator or replace it with a new one Litronix, Inc. warrants your Litronix cal guarantees that your Litronix calculator wil a defect, maifunction or any other cause, Li

LITRONIX 2200 WARRANTY REGISTRATION

COMPLETE AND MAIL TO: LITRONIX, INC., P.O. BOX 6000, CUPERTINO, CALIFORNIA 95014

BEFORE RETURNING YOUR LITRONIX CHECK THE BATTERIES. If, after checking PLEASE the batteries, your Litronix calculator still re-Box 6000, Cupertino, California 95014, Atquires repair, send it to Litronix, Inc., P.O. tention: Quality Assurance Department. CALCULATOR FOR REPAIR, the cause of action has accrued

Litronix undertakes these obligations

BOOK STORE

MAIL ORDER COLLEGE BOOK STORE

DRUG STORE

OTHER ...

TO REGISTER YOUR CALCULATOR UPON PURCHASE.

SERIAL # NAME . DATE OF PURCHASE ZIP **ADDRESS** STATE YOUR APPROX. AGE: WHERE WILL MACHINE BE PRIMARILY USED? BOUGHT FOR SELF UNDER 18 AT HOME BOUGHT FOR GIFT 18-24 AT SCHOOL 25-34 AT WORK AMOUNT PAID FOR 35-49 CALCULATOR (NOT 50 & OVER OTHER _ INCLUDING TAX) \$ YOUR OCCUPATION: STUDENT TYPE OF STORE PURCHASED FROM: DEPARTMENT STORE INCLUDING THIS NEW LITRONIX HOW MANY PERSONAL CALCULATORS DISCOUNT STORE OFFICE SUPPLY STORE

ARE OWNED BY YOUR IMMEDIATE

HOUSEHOLD?

THREE OR MORE

ONE

TW0

EDUCATOR/TEACHER

ENGINEER/SCIENTIST

DOCTOR/LAWYER

RESEARCHER SALESMAN

ACCOUNTANT

OTHER